# Grouphead Angled Brush with detergent Scoop

The grouphead brush, also known as a grouphead cleaning brush, is a specialized tool designed to clean the grouphead of an espresso machine. The grouphead is a crucial component where the portafilter (coffee holder) is attached, allowing hot, high-pressure water to pass through and extract coffee.

#### **Description**





Scoop for handling detergent

#### **Models**



#### **Dimension**



# **Packaging**

Packing type	Polybag	Printed box
Qty per carton	500	100
Carton dimension	52 x 52 x 22cm	48 x 33 x 30cm
Net weight	13.5kg	4.6kg
Gross weight	14.5kg	5.1kg

# **Specification**

Materials	Brush: nylon	
	Handle: PC	
Size	230 x 30mm	
Weight	28 g.	
Colour	Red (CB01-R)	
	Black (CB01-B)	

# Printed boxes available





# Grouphead Angled Brush with detergent Scoop (wide handle)







# **Description**



#### **Dimension**



#### **Specification**

Materials	Brush: nylon Handle: PC
Size	230 x 30mm
Weight	31 g.
Colour	Red (CB02R) Black (CB02B)

#### **Models**



# **Packaging**

Packing type	Polybag	Printed box
Qty per carton	500	100
Carton dimension	52 x 52 x 22cm	48 x 33 x 30cm
Net weight	13.5kg	4.6kg
Gross weight	14.5kg	5.1kg

# Printed boxes available



# Grouphead Angled Brush with detergent Scoop (wide handle) with Replaceable Brush











# **Specification**

Brush: nylon Handle: PC
230 x 30mm
31 g.
Red (CB03R) Black (CB03B)

# **Dimension**





Packing type	Polybag	Printed box
Qty per carton	500	250
Carton dimension	55 x 34 x 30cm	57 x 32 x 30cm
Net weight	10.2kg	9.7kg
Gross weight	11kg	10.6kg

# Coffee Espresso Brush with Water Deflection Fins

Our coffee brushes with water deflection fins are specialized tools designed for cleaning coffee equipment, particularly those with intricate surfaces or parts where water and coffee residue can accumulate. The advantage of these brushes, equipped with water deflection fins, can be summarized as follows:

Enhanced Cleaning Efficiency: The fins on the brush help to direct water flow, ensuring that it reaches and effectively cleans hard-to-reach areas

Improved Water Distribution:
By deflecting water, the fins ensure that the water is spread evenly across the surface being cleaned

Reduced Water Waste:
 This can help to reduce water waste and make the cleaning process more environmentally friendly

Enhanced Durability and Longevity:
 By distributing water evenly and reducing the likelihood of excessive pressure on any one area, the brush is likely to last longer and

perform better over time

• Ease of Use: he fins can help to guide the brush along the contours of the coffee equipment, making it simpler to reach and clean all areas





# **Specification**

Model	CB04-B	CB05-B
Materials	Brush: nylon,	Handle PC
Size	193 x 40mm	158 x 60mm
Weight	22g.	17g.
Colour	Black	Black

Model	CB04B	CB05B
Packing type	Polybag	Polybag
Qty per carton	500	500
Carton dimension	59 x 41 x 18cm	58 x 36 x 18cm
Net weight	10.2kg	9.7kg
Gross weight	10.8kg	10.2kg

# **Grouphead Cleaning Brushes**



This plastic group head cleaning brush, with strong nylon fibres, is a vital part of keeping your espresso machine in tip top shape.











# **Specification**

	CB07-B
Brush: nylon,	Handle PC
195 x 80mm	158 x 30mm
28g.	16g.
Black	Black
	195 x 80mm 28g.

Model	CB06-B	CB07-B
Packing type	Polybag	Polybag
Qty per carton	500	250
Carton dimension	61 x 42 x 22cm	33 x 31 x 14cm
Net weight	18.5kg	4kg
Gross weight	19.5kg	4.6kg

# Coffee Espresso Brush Double Head, 2 in 1

Two shapes and two materials, suitable for a variety of places designed for you with different needs











Flat Head for cleaning coffee grinder body and desktop











# **Specification**

Materials	Front Brush: nylon	
	Handle: PP	
	Tail Brush: PET	
Size	265 x 33mm	
Weight	65 g.	
Colour	Black (DB01B)	

Packing type	Polybag
Qty per carton	100
Carton dimension	44 x 29 x 17cm
Net weight	6.7kg
Gross weight	7.1kg

# **Espresso Grouphead Cleaning Brush**



Always found it hard to clean your grouphead with those nylon bristles which tend to get sticky over time if you don't clean the coffee oil off?

This tool is shaped like your coffee machine portafilter and works exactly the same way too except it cleans!

#### Instructions to use:

- 1) Scoop some espresso cleaner powder or use one sachet of puly caff and pour it on top of the white silicon
- 2) Fit your brush into the grouphead through the same grooves where your portafilter fits into
- 3) Swing the handle from left to right to clean the grouphead
- 4) Enjoy your spanking clean grouphead free from coffee oil!

#### **Models**





# **Specification**

Materials	POM	
Size	220 x 90 x 70 mm	
Weight	96 g.	
Colour	Red (EB01-R)	
	Black (EB01-B)	
	Transparent (EB01-T)	

#### **Packaging**

Packing type	Blister Card
Qty per carton	50
Carton dimension	64 x 42 x 46cm
Net weight	7.0kg
Gross weight	8.2kg

# Printed Blister Cards available



# Coffee Machine Brush









#### About this item

- Replaceable Brush Head:
   This coffee machine steam cleaning brush is in a replaceable brush head design for easier cleaning and timely replacement.
- Applicable Scene:
   This practical coffee machine cleaning brush can be used in home coffee corners, as well as in coffee shops, milk tea shops and more.
- Wide Application:
   This coffee machine brush is suitable for the boiling head with a handle diameter of 51mm 54mm. It is suitable for coffee grinder, milk foam machine and coffee machine.
- ABS Material:
   Coffee cleaning brushis made of premium
   ABSmaterial, which is environmentally friendly and
   durable, will not be harmful to human health, and
   can be used for a long time.
- Practical Coffee Tool:
   Small in size and can be easily stored. Strong cleaning ability and effective removal of coffee grounds. It is a good helper for cleaning the coffee machine.

#### **Models**





Replaceable Brush Head

# **Specification**

Model	CMB01-B	CMB02-B
Materials	Handle: PC, Brush: PP	
Size	60x 225mm	70x 230mm
Colour	Black	Black
Weight	83. 6g.	87. 7g.

Model	CMB01-B	CMB02-B
Packing type	Printed	Card
Qty per carton	50	50
Carton dimension	50 x 41.5	5 x 39mm
Net weight	6.7 kg	6.88 kg
Gross weight	7.6 kg	7.75 kg



# Espresso Grouphead Cleaning Brush





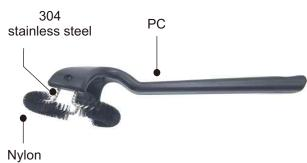


**Materials** 





Model	GHB051-B	GHB054-B	GHB058-B	
Fit portafilter	51mm	54mm	58mm	
Dimension				
Length	240mm	240mm	240mm	
Brush Dia.	60mm	68mm	72mm	
Weight	51.g	58.g	59.5g	
Qty per carton	100	100	100	
Carton size	52	5 x 520 x 425mm		
Net weight	5.1kg	5.8kg	6. 0kg	
Gross weight	6.3kg	7kg	7.2kg	



Printed box available









Brush for cleaning the coffee extraction head, made of hard nylon bristles to help remove stains better, and also designed the end of the brush handle to have a powder scoop, increasing the convenience of cleaning the brewing head.







# **Specification**

Model	KT01	
Materials	handle: POM, brush: nylon and PBT	
Size	92 x 69 x 235mm	
Colour	Black	
Weight	107.8g	



Packing type	Colour box
Qty per carton	50
Carton dimension	49.5 x 40 x 59.5cm
Net weight	9.5kg
Gross weight	10.6kg



# Matcha Whisk

If you want to make nutritious, antioxidant-rich matcha tea or the delicious matcha lattes trending at your favorite café, you'll need this authentic whisk called a chasen. Crafted of PP material with sturdy bristles, it's suitable for daily use or special Japanese tea ceremonies.





#### Models



#### **Dimension**



# **Packaging**

Packing type	Printed box
Qty per carton	100
Carton dimension	65 x 32 x 27cm
Net weight	4.1kg
Gross weight	4.8kg

# **Specification**

Materials	PP	
Size	115 x 52mm	
Weight	15 g.	_
Colour	Yellow (MW01Y)	
	Green (MW01G)	
	Black (MW01B)	

# Printed boxes available



# Precision Coffee Bean Cupping Sample Tray

The 5 piece set allows you to organise and present your coffee samples systematically, enabling side-by-side comparisons and evaluations for a clear view of the contents to enhance your sensory experience. The smooth and neutral surface of the tray ensures that it doesn't interfere with the aroma or flavour of the coffee beans. This enables you to fully immerse yourself in the delicate notes, aromas, and characteristics of each coffee sample.

**Available in different colors** 






# Specification

Materials	Р	Р
Size	22 x 13 x 30mm	
Weight	29g	
Colour	CT01-B CT01-C CT01-H CT01-G CT01-S CT01-D	Black Brown Grey Fluorescent Green BLue Greyish Green

# Dimension





Packing type	Polybag
Set	Set of 10pcs
Qty per carton	500 sets
Carton dimension	23 x 14.5 x 23.5cm
Net weight	2.9g
Gross weight	3.0kg


# Espresso Knock Box

EKB01-B



Though it may be simple to look at, this espresso knock box has a unique knock-pad at the top of the front column, which in place of a horizontal bar, giving it sturdy knockability in a lightweight package that was super easy to clean.

While thick rubber padding added to shock absorption, so did soft PE pad at the bottom and overall design. Surprisingly, the lightweight plastic espresso knock box had the best shock absorption due to its rubber-coated knock pad and column. By situating the rubber pad on top of a vertical column instead of a horizontal bar, the entire impact is absorbed in the base.





# Dimension 114mm 130mm

# **Specification**

Materials	ABS, Rubber, Soft PE
Size	114 x 112 x 130mm
Weight	200 g.
Colour	Black (EX01-B)

Packing type	Printed Card
Qty per carton	20
Carton dimension	65 x 32 x 30cm
Net weight	5.4kg
Gross weight	6.1kg





# Multi Function Coffee Tamping Station



#### About this item

- Multifunctional Design We understand the importance of a clean and organized coffee workspace for coffee enthusiasts like you. Our espresso knock box features a unique design with clever internal compartments to accommodate coffee accessories such as 51 to 58mm espresso tamper, distributor, portafilter basket, and puck screens. Everything you need is neatly organized and readily accessible, saving you time and effort.
- Convenient Disassembly and Cleaning The knock box is designed for easy disassembly, allowing you to efficiently clean coffee grounds and maintain impeccable hygiene. Say goodbye to residue affecting the flavor of your next cup of coffee.
- Lightweight and Durable-Crafted from high quality plastic, this knock box is lightweight for easy handling, yet sturdy and durable. Whether for home or commercial use, it can withstand long hours of use and frequent cleaning, providing reliable performance over time.

#### **Dimension**



#### **Specification**

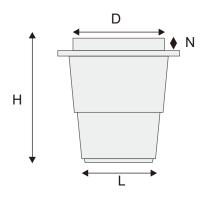
Materials	ABS
Size	260 x 160 x H.85mm
Weight	493g.




# PackagingPacking typePrinted boxQty per carton10Carton dimension51 x 28.5 x 35.5cmNet weight5.7kgGross weight6.5kg

# **Espresso Dosing Cups**

These plastic espresso dosing cups are tools used for measuring coffee grounds when making espresso. It is compatible with 51, 53-54mm, and 58mm portafilters and are designed to prevent coffee spills. The cup is easy to use and clean, and are compatible with popular espresso machines





Model	CP51-A	CP51-B	CP51-C	CP54-A	CP54-B	CP54-C	CP58-A	CP58-B	CP58-C
Style	А	В	С	Α	В	С	Α	В	С
Material	PC	PC	PC	PC	PC	PC	PC	PC	PC
Product size	:	58 x H.72mm			54 x H.66r	mm		51 x H.65.5	mm
Specific dimension									
D	51mm	51mm	51mm	54mm	54mm	54mm	58mm	58mm	58mm
L	39mm	39mm	39mm	41mm	41mm	41mm	43mm	43mm	43mm
Н	65.5mm	65.5mm	65.5mm	66mm	66mm	66mm	72mm	72mm	72mm
N	7mm	7mm	7mm	7mm	7mm	7mm	7mm	7mm	7mm
Fit portafilter	51mm	51mm	51mm	53-54mm	53-54mm	53-54mm	58mm	58mm	58mm
Weight	26.6g	25.4g	24.6g	28.1g	26.4g	25.5g	33.8g	32.4g	31.3g
Qty per carton	50	50	50	50	50	50	50	50	50
Carton size				420 x	420 x 160mm	ı			





# Tough Coffee Dosing Cup 58mm





#### **Dimension**



Printed box available



#### Models



# **Specification**

Materials	PC	
Size	70 x 70 x 90mm	
Weight	40 g.	
Colour	Milky	

Packing type	Printed Card
Qty per carton	50
Carton dimension	39 x 38 x 18cm
Net weight	2.8kg
Gross weight	3.3g

# Coffee Tamper Needle

#### About this item

- Adjustable Depth: The depth is adjustable, and you can set the tamping depth you want to ensure the same tamping pressure each time.
- With Base: With a base, easy to store, easy to place on the table, is the coffee stirring tool.
- Small Portable: Small, portable, easily fits in your pocket and can be carried around with you.
- Stainless Steel Needle: Stainless steel needle, strong, durable, no , , not easy to damage.













# **Specification**

Materials	PC, Stainless steel
Size	70 x 70 x 90mm
Weight	<b>125</b> g
Colour	Black

Packing type	Printed Card		
Qty per carton	30		
Carton dimension	47.5 x 39.5 x 12.5cm		
Net weight	4.57kg		
Gross weight	4.82kg		

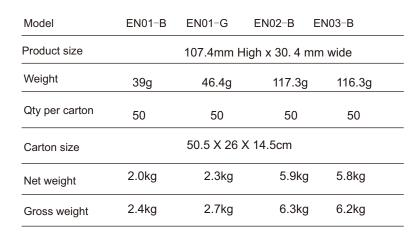
# Espresso Coffee Stirrer Needle

Our Espresso Coffee Stirrer needles feature food-grade stainless steel needles with a diameter of 0.3mm, which can effectively breaks up coffee clumps for a perfect brew. The needles are evenly distributed for efficient stirring. The espresso stirrer tool can be conveniently placed in the stand, keeping your espresso station clean and tidy.

















Materials

# Clear Coffee Powder Bowl

Coffee Tool Transparent 58mm Clear Powder Bowl Coffee Tamper Measuring Powder Bowl For Observing Coffee Tamping Distributing







# **Specification**

Materials	PC	
Size	Dia. 70 x H. 31mm	
Weight	25 g.	
Colour	Transparent	_

#### **Packaging**

Packing type	Printed Card
Qty per carton	50
Carton dimension	37 x38 x 9cm
Net weight	2. 2kg
Gross weight	1. 75kg

- Transparent, more convenient to observe the effect of cloth powder pressing.
- Observe the rotation path of the coffee tamper in real time
- Improve the uniformity of the cloth powder to extract better coffee



#### **Dimension**




# Printed box available



# **Espresso Dosing Funnel**









#### About this item

- Transparent PC material for clear visibility of powder level
- Compatible with both single and double valve coffee pots
- Anti-scatter powder design to prevent powder from flying around
- Powder filling design for easy and quick use

#### Models

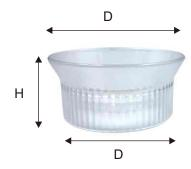
DR01-BL (Black and Large) DR01-BS (Black and Small)



DR01-TL (Transparent and Large) DR01-TS (Transparent and Small)



Dimension



Printed box available



Model	DR01-BL	DR01-TL	DR01-BS	DR01-TS
Dimension				
D	90mm	90mm	85mm	85mm
В	77mm	77mm	70mm	70mm
Н	40mm	40mm	40mm	40mm
Weight	43g.	43g.	35g.	35g.
Qty per carton	100	100	100	100
Carton size	49 x 20 x 26cm		49 x 20	x 26cm

# **Espresso Magnet Dosing Funnel**

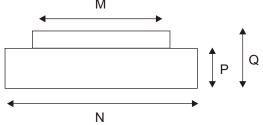
# **Four Powerful Magnets** - not easy to fall off Models MDF058 MDF054

Material: PC

Model	MDF058-T	MDF054-T	MDF051-T
Fit Portafilter	58mm	53mm	51mm
Dimension			
M	57.5mm	52.3mm	50.6mm
N	77mm	77mm	70mm
Р	68mm	64mm	61mm
Q	22mm	21mm	18mm
Weight	17.3g	14.3g	13.5g
Qty per carton	100	100	100
Carton size	:	36.5 x 36.5 x 12.5	icm
Gross weight	2.8kg	2.7kg	2.6kg
Net weight	2.3kg	2.2kg	2.1kg



**Dimension** 



Professional and Simple: Great espresso distribution tool, specially designed for 51, 53 and 58mm portafilters.

- It's easy to use, just place it on top of your portafilter and remove it when you're finished.
- The ideal espresso accessories to help you make delicious espresso like a barista
- Keep Desktop Neat: With this perfect coffee funnel, the coffee powder falls precisely into the portafilter basket, avoiding spills and waste, and keeping your table clean and tidy
- Perfect for WDT: The dosing ring is ideal for use with WDT espresso tools. You can easily break up any lumps in the ground coffee without worrying about it spilling out of the basket

#### Printed box available



# Plastic Square Scoop

SS01-B





# Transparent color available

SS01-T



# Printed box available



#### About this item

- 12 oz. capacity perfect for portioning applications
- Square design with flat bottom efficiently scoops product from bottom of bins, boxes, and food pans
- Easy-to-use U-shaped handle keeps hands away from food during use
- Polycarbonate won't stain, chip, or break with use
- Ideal for transferring ice between containers
- Perfect for portioning or moving solid or liquid food product
- Withstands temperatures from -40 to 212 degrees Fahrenheit

# **Dimension**



# **Specification**

Materials	PC
Size	92x 92 x 85mm
Weight	122 g.
Colour	Black (SS01-B) Transparent (SS01-T)

Packing type	Printed Card
Qty per carton	50
Carton dimension	52 x 32 x 48cm
Net weight	8.6kg
Gross weight	9.5kg